# Ethno-zoological knowledge of reptile species involved in international trade: implications for sustainable conservation in Benin

#### B. SOSSA<sup>1</sup>, C.A.M.S. DJAGOUN<sup>2</sup>, R.B. BADOU<sup>3</sup>, T.J.L. ZINKPE<sup>4</sup>, A.E. ASSOGBADJO<sup>2</sup>

#### Abstract

<sup>1</sup> General Directorate of Water, Forests and Hunting, Ministry in charge of Sustainable Development, Cotonou, Benin

<sup>2</sup> Faculty of Agricultural Sciences, University of Abomey-Calavi, Cotonou, Benin

<sup>3</sup> Faculty of Science and Technology, University of Abomey-Calavi, Cotonou, Benin

<sup>4</sup> School of Tropical Forestry, National University of Agriculture, Ketou, Benin

<sup>\*</sup>Corresponding author sossbarn@yahoo.fr

Received 21/02/2025 Accepted 07/03/2025 The objective of this work is to assess the evolution of international trade in reptile species in relation to their state of conservation at the national level. The study was carried out in southern Benin precisely in the municipalities with release sites. The sampling method used is the technique of stratified random sampling. The ethno-zoological knowledge was therefore evaluated by a survey of healers, hunters, farmers. Various ethno-zoological parameters were determined for each target reptile species. The target species are those regularly and legally exported over two decades. These species are locally known and there is a diversity of local names reinforced by a high ethnic coverage rate (TCE). The informants have a very good homogeneity of knowledge (IE  $\geq$ = 0.5) and a diversity of uses of reptiles in the study area is noticed. A total of thirty-two (32) uses were obtained, of which meat consumption (95%) is the most important. This confirms the fact that the endogenous values relating to reptile species are increasingly abandoned in favor of food uses. Note also that of all the types of specimens cited, only the whole animal is used much more. This confirms the drastic regression of reptile populations.

Keywords: Reptile species, CITES-Benin, Endogenous knowledge, Conservation

#### INTRODUCTION

In several regions of the world, we note the use of wild species and their products to satisfy basic human needs (FAO, 2017). Wildlife trade has worsened in recent years with global population growth (Larsen *et al.*, 2016) and the discovery of the importance of several wildlife species for medicinal and food uses (UNODC, 2013). Millions of animal and plant species are traded internationally, mostly leaving African countries, to supply markets in Asia, Europe and America (Affre *et al.*, 2005; Segniagbeto, 2016; Yawo, 2019). Trafficking in wildlife is therefore a highly lucrative activity but one that must be reprimanded for the survival of biodiversity and sustainable development (Dalberg et WWF, 2017). Therefore, the world community has judged the establishment of an international legal instrument to control international trade in wildlife. Thus, the Convention on International Trade in Endangered Species of Wild Fauna and Flora (CITES) was adopted in 1973 in Washington. It regulates international trade in wild species to prevent their overexploitation and disappearance from the natural environment (Sigaud, 2020 a,b). This convention had 183 signatory countries in 2016 and protects more than 35,000 species of animals and plants which are marketed in the form of living or dead specimens or in the form of raw or finished products (https://logistics.public.lu/fr / formalities-procedures/type-goods/animals/protectedspecies-cites.html). But, despite the regulatory provisions of this convention, significant illicit trade activities in CITES specimens are still noted. Statistics have shown that this widespread trafficking brings in billions of dollars each year and may even be ranked third behind drug trafficking and the sale of weapons (CCE, 2005; COM, 2016). Indeed, wildlife trafficking is based on socioeconomic as well as cultural motivations (FAO, 2017).

In recent years in West Africa, and particularly in Benin, large quantities of animal specimens have been exploited illegally (Sinsin et al., 2008; Kakpo, 2013; Toni, 2013; Sossa, 2014). Studies have revealed an increasingly diversified operation of wildlife. Many animal resources are now overexploited and animal species are threatened with extinction (Neuenschwander et al., 2011). Some have already disappeared while others are on the endangered species list. This is the case, for example, of the vipers (*Bitis gabonica* and B. *nasicornis*) which are critically endangered on the IUCN Red List. Of all the animal species involved in international trade, reptile species are quantitatively and numerically the most important. Indeed, snakes (pythons, vipers, etc.), lizards (monitor lizards, chameleons, etc.) and turtles are the three groups of reptiles which are the subject of anarchic and fraudulent taking for export (Ineich, 2006; Sinsin et Kampmann, 2010). The survival of these reptiles depends on the dynamics of exports and the importance that mainly local populations place on them. For example, the hunting for food, the supplying many markets with dead snakes for medicinal and occult uses (Toudonou et al., 2015; Sinsin et al., 2008) could considerably reduce the species richness of the fauna (UICN et TRAFFIC, 2019). This poaching affects both unprotected and protected areas. However, populations consider natural areas and reptiles to be sacred (Kpéra et al., 2004; Toudonou et al., 2004; Mensah et al., 2006; Bio Ouré et al., 2015). These uncontrolled removals of reptiles in the wild could lead to a drastic decline in their population and disruption of the trophic chain. It is urgent to protect them while developing techniques for their restoration. It is in this vision that the CITES-Benin, through the General Directorate of Water, Forests and Hunting in Benin (DGEFC), regularly organizes

the releases of reptiles in the wild. In addition, it largely only authorizes the export of specimens from breeding sites. It is also important to define conservation strategies involving local populations; because the sustainable management of tropical ecosystems requires participatory approach (Mate, 2014; Koto Mata, 2015). It is in this context that the present study entitled "Contribution to ethnozoological knowledge of reptile species mostly involved in international trade: implications for sustainable conservation in Benin (West Africa)" finds its importance. The study will therefore focus on regularly traded live reptile species, which are primarily intended for the legal pet trade, but which in some cases supply production industries such as breeding for meat and skins. We aim to assess the contribution of endogenous knowledge in the conservation of reptile species and also to identify the main wild sources of supply in Benin. The species regularly and legally exported over two decades mainly consist of: Python regius, Varanus exanthematicus, Varanus niloticus, Kinixys belliana, Python Seba, Calabaria reinhardtii and Kinixys erosa (Sossa, 2021).

### MATERIAL AND METHODS

#### Presentation of the study area

With an area of 114,763 km<sup>2</sup>, Benin republic is located on the coastal strip of the Gulf of Guinea and is located between the parallels 6°10' and 12°25' of North latitudes and the meridians 0°45' and 3°55' East longitudes. It is bounded to the north by Niger, to the south by the Atlantic Ocean, to the east by Nigeria and to the west by Togo and Burkina Faso.

Southern Benin is the region of high concentration of reptiles in Benin (Sinsin et Kampmann, 2010). The study was therefore conducted in South Benin, between meridians 1°40' and 2°45' East longitude and parallels 6°15 'and 7°30' North latitude (Figure 1).

The study area therefore corresponds to the Guinean or Guinean-Congolese zone which benefits from a subequatorial climate with a bimodal rainfall regime. The rains are distributed over two rainy seasons of unequal duration, a large one from March to July and a small one from September to October, interspersed by two dry seasons, a large one from November to February and a small one, centered on the month of August. Rainfall is decreasing from East to West: from 1300 mm in Porto-Novo to 900 mm in Grand-Popo. This zone is characterized by a high relative humidity (85 to 90%) and an average annual temperature oscillating between 23 and 32°C.

On the phytogeographic level, South Benin includes a mosaic of dense humid forests, savannas, meadows, mangroves and fallows (Adomou *et al.*, 2011). The topography is variable ranging from flat lands with ferralitic soils to alluvial plains through valleys (lowlands) with hydromorphic soils and vertisols.

The population of South Benin has 5,369,774 inhabitants divided into 3 main ethnic groups namely: Fon and related, Adja and related and Yoruba and related (INSAE 2013). Taking into account the distribution of the population in the regions of the country, the Fon and related are mainly spread out in the southern departments with a high proportion in Zou (93%), Atlantique (80%), Oueme (79%) and the Littoral (57%).

In Benin, the agricultural sector occupies half of the population and contributed 25.2% to the national Gross Domestic Product (GDP) (INSAE, 2007). Although constraints linked to climatic variations are considerable, agriculture is the primary activity of the agricultural sector and contributed 33% of its GDP in 2013 (MAEP, 2013). The livestock sub-sector comes second among agricultural activities with a herd dominated by cattle, goats, sheep, poultry, etc. but also to a lesser extent by unconventional productions such as grasscutters, snails and ostriches (ONASA, 2008). The other sectors employing the Beninese population are: commerce (27%), crafts (17%) and others (7%).

#### **Collection of data**

The chosen municipalities are those where the takings as well as the releases of reptile species had been made. On the basis of this criterion, five (05) municipalities located in the south of Benin were selected. They are: Abomey, Abomey-Calavi, Agbangnizoun, Ouidah and Zogbodomey (Figure 1). The sampling method used is the technique of stratified random sampling. On the basis of the existing documentation, the defined strata are: farmers, hunters and healers. A total of 150 informants who know the selected species were surveyed, or 30 per municipality, at the rate of 10 per defined stratum.

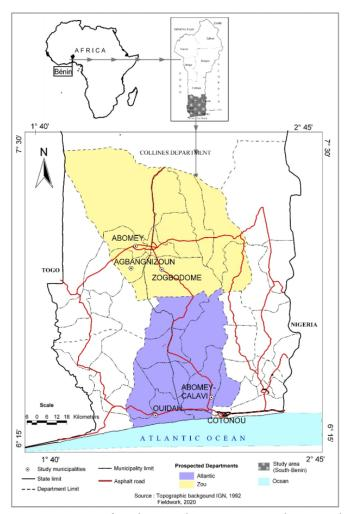


Figure 1: Location of South Benin, department area and prospected municipalities

The perceptions of rural communities by reptile species were therefore assessed through ethno-zoological surveys on the basis of a semi-structured questionnaire. The different sections of the questionnaire are: the identity of the interviewee, the vernacular names of the species, the different specimens sought by species, the places of taken or the main wild sources of supply, the various uses linked to the specimens, the socioeconomic motivations, the cultural motivations, the threat and conservation factors of the species. Photos of each target species will be kept to facilitate recognition.

The profile of the people interviewed or informants is summarized in Table 1. They are divided into seven ethnic groups mainly represented by the Fon (76%) and the Aïzô (12%). They are mostly men (82%), literate at primary level (45%) and non-literate (39%). Regarding the profession, we note farmers, hunters and healers (33% each one). As for religion, animists are dominant (55%), followed by Christians (43%).

#### Data processing and analysis

The matrices of the different modalities collected were the presence (1) absence (0) with the Excel software.

Data from ethno-zoological surveys were analyzed using the relative frequency of responses, degree of homogeneity of knowledge, Factor Correspondence Analysis (CFA) and various ethno-zoological parameters (Table 2).

• The degree of homogeneity of the respondents' knowledge was assessed by the diversity index of Shannon and the equity index of Pielou.

• Analysis of Variance (ANOVA) was performed for the number of citations per use within each species.

• The chi-2 test was carried out for dependency number of uses on the ethnicity, age, sex, profession, level of education or religion of the respondent. A Factorial Correspondence Analysis (CFA) was carried out to establish the links between use categories and the categories of respondents.

The R software was used and the normality of the data was checked beforehand.

Socio-professional categories		Number of respondents	Percentage of respondents (%)		
$\Lambda g_{\alpha}(a)$	a < 50 years	89	59		
Age (a)	$a \ge 50$ years	61	41		
	Aïzô	18	12		
	Fon	114	76		
	Goun	2	1		
Ethnicities	Holli	5	3		
	Houéda	4	3		
	Sahouè	4	3		
	Xwla	3	2		
C	Female	27	18		
Sex	Male	123	82		
	Illiterates	58	39		
T1 . f . J	Elementary-level literates	67	45		
Level of education	High school literates	23	15		
	University-level literates	2	1		
	Farmer	50	33		
Profession	Hunter	50	33		
	Healer	50	33		
n 11 i	Animist	83	55		
Religion	Christian	65	43		
	Muslim	2	2		

	1 / 1.		C • 1	
Table 1: Structure of res	nondents according	10 SOC10-	professional	categories
	pondentes decoranio		Protessional	cutegoiles

 Table 2: Ethno-zoological parameters, analysis variables and conditions of validity

Parameters	Formulas	Interpretation	References
Relative frequency of response (F) or FR	$F=(S/N) \times 100$ , with S: number of people who provided an answer in relation to a variable; N: total number of respondents.	It is expressed as a percentage.	-
Ethnic coverage rate $(T_{CE})$	Tce = $(N \times 100) / Nte$ , where N is the number of ethnic groups using a given name to designate a species and Nte the total number of surveyed ethnicities.	It allows to know the extent of use of a local name.	(Dassou <i>et al.</i> 2018)
Diversity index of knowledge of respondents (ID)	$ID = -\Sigma(ni/N)ln(ni/N)$ , where ni is the number of uses cited by the respondent i and N is the sum of ni.	It measures how many respondents use each species and how this knowledge is distributed among respondents. Diversity is low when $ID < 3$ bits, medium if ID is between 3 and 4, then high when $ID \ge 4$ bits. A low index value means that only a small group of respondents have most of the knowledge about the species.	Adapted from Frontier & Pichod- Viale (1995).
Equity index of re- spondents (IE)	<b>IE</b> = <b>ID</b> / <b>ID</b> <sub>max</sub> with $ID_{max} = ln(n)$ , where n is the total number of respondents.	It measures the homogeneity degree of the respondents' knowledge. It varies from 0 to 1. The closer it tends to 1, the more there is a fair citation of uses. If $IE<0.5$ , the knowledge of the respondents is not homogeneous. If $IE \ge 0.5$ there is an equitable distribution of knowledge about the uses of the species within the surveyed populations.	Adapted from Le- gendre et Legendre (1984)
Importance value of specimens (IVs)	<b>IVs =nis/n</b> ; nis = number of people who designated a specimen «s» very important; n = total number of surveyed people.	It measures the proportion of respondents who consider a specimen to be the most important. The value varies between 0 and 1. IVs <0.5: not very important; and IVs $\ge$ 0.5: very important.	Adapted from Byg et Balslev (2001)

# RESULTS

# Local taxonomy of reptile species

# Case of python species

The three species of studied pythons are: *Python regius*, *Python sebae* and *Calabaria reinhardtii*. They are designated respectively by three, five and six local names (Table 3). The popular appellations with the highest ethnic coverage rates are "Dangbé" (86%) for *P. regius*, "Hon" (100%) for *P. sebae* and "Dodan" (86%) for *C. reinhardtii*. The names with the highest response frequencies are "Gossou" (70%) for *P. regius*, "Hon" (64%) for *P. sebae* and "Dodan" (55%) for *C. reinhardtii*.

### Case of monitor lizards

The two species of monitor lizards involved in the study are: *Varanus exanthematicus* and *Varanus niloticus*. They are designated respectively by ten and four local names (Table 4). The appellations with the highest ethnic coverage rates are "Fandjivê" (100%) for *V. exanthematicus* and "Tovê" (100%) for *V. niloticus*. They are the most popular with high response frequencies of 60% for *V. exanthematicus* to 73% for *V. niloticus*.

# Case of turtle species

The two species of turtles concerned are: *Kinixys erosa* and *K. belliana*. They are designated respectively by seven and eight local names (Table 5). The names with the highest ethnic coverage rates are valid for each of the two species. The most popular are "Logozo" (71%) and "Okro" (43%).

### Categories of uses and diversity of uses of targeted species

A total of thirty-two (32) uses were obtained. They have been grouped into four categories of use. The Food category has the highest response frequencies (95%) with a single use. It is followed by Employability (55%) with 5 uses, Spiritual practices (50%) with 13 uses, and Traditional medicine (30%) with 13 uses (Table 6). Considering all the species of reptiles, the most cited uses with response frequencies greater than 10% are: consumption of meat (95%), collection and sale of specimens (29%), trafficking in skins (12%) and protection against bewitchment (12%). It should be noted that the number of citations per use varies significantly within each species. The most sought-after specimens used are the whole animal (96%), skins (16%), head (12%), teeth (10%), fat (10%)

Table 3: Local taxonomy of python species according to ethnic groups

Spacing	Local names (T <sub>CE</sub> in %)	Relative frequency (%)							
Species	Languages	Aïzô	Fon	Goun	Holli	Houéda	Sahouè	Xwla	
P. regius	Dangbé (85.7)	12.0	2.7	1.3	0	2.7	2.7	2.0	
0	Gossou (42.9)	3.3	70.0	0	3.3	0	0	0	
	Tchaklo gossou (14.3)	0	4.7	0	0	0	0	0	
	Amanmènou djakpata (14.3)	0	3.3	0	0	0	0	0	
P. sebae	Dangbé (28.6)	3.3	3.3	0	0	0	0	0	
	Ehon (14.3)	0	0	0	0	0	0	1.3	
	Gossou (28.6)	0	3.3	0	1.3	0	0	0	
	Hon (100)	10.0	64.0	1.3	2.0	2.7	2.7	2.0	
	Amidan (14.3)	0	3.3	0	0	0	0	0	
C. reinhardtii	Dangbé (71.4)	4.7	0	0.7	0	1.3	2.0	2.0	
e. rennarati	Dodan (85.7)	7.3	54.7	0.7	3.3	1.3	0.7	0	
	Domindan (14.3)	0	4.0	0	0	0	0	0	
	Gossou (14.3)	0	8.7	0	0	0	0	0	
	Zandan (14.3)	0	3.3	0	0	0	0	0	

S- anion	Local names (T <sub>CE</sub> in %)			Relat	ive freque	ncy (%)		
Species	Languages	Aïzô	Fon	Goun	Holli	Houéda	Sahouè	Xwla
	Abôdé fandjivê (14.3)	0	3.3	0	0	0	0	0
V. exanthematicus	Fandjivê (100)	11.3	60.0	0.7	3.3	2.7	2.7	2.0
	Gbémèvê (14.3)	0	2.0	0	0	0	0	0
	Kpodjivê (14.3)	0	6.0	0	0	0	0	0
	Ovê (57.1)	0	0	0.7	0	2.7	2.7	0.7
	Vê (71.4)	4.0	1.3	0.7	0	2.7	0	1.3
	Vê aguéton (28.6)	0	0	0.7	0	0	0	0.7
Vê gbéminton (28.6)		4.0	1.3	0	0	0	0	0
	Vê kpodjiton (14.3)	0	3.3	0	0	0	0	0
	Vê léwé (14.3)	0	3.3	0	0	0	0	0
17 .1	Ovê (28.6)	0	0	0.7	0	0	0	0.7
V. niloticus	Tovê (100)	11.3	73.3	0.7	3.3	2.7	2.7	2.0
	Vê (57.1)	3.3	1.3	0.7	0	0	0	1.3
	Vê tôminton (57.1)	4.0	1.3	0.7	0	0	0	0.7

and shells (5%). To this are added the bones, the vertebrae, the tongue, the limbs, the eyes. For all species, whole animals are the specimen types with very high value and high use (IVs  $\geq$  0.5). On the other hand, the other types of specimens have a low value (IVs < 0.5). We deduce that there is a strong pressure on adult individuals, especially parents.

#### Influence of the citation frequencies of the use categories on the socio-professional characteristics

The independence test of Chi-square shows that the citation frequencies of the use categories strongly depend on the variables linked to the profession (p = 0.0000) for each species. For the other categories, the citation frequency of the different use categories does not induce a significant dependence from one socio-professional characteristic to another at the 1% level (Table 7). Overall, the Factorial Correspondence Analysis (CFA), applied to the variables linked to the profession and the categories of use, shows a total inertia of 100% for each of the species, i.e., more than 90% for the F1 axis and less than 10 % for axis F2 (Figure 2). We deduce that the first component alone explains the dependence of the citation frequencies on the profession characteristic. It emerges from this figure, that the healers mainly use the specimens in spiritual practices and traditional medicine. This may be due to the fact that healers have more knowledge about the uses related to these two categories. This observation can also be explained by the fact that species in particular *Python* spp. are used in rituals serving as protection for the population. Regarding the food category, we note that it is mainly farmers and hunters who use the species for food. The latter make more of it a job (collecting specimens) which provides them with monetary income.

Table 5: Local ta	axonomy of tur	tle species acc	cording to eth	nic groups
	4	1	0	0 1

Species	Local names (T <sub>CE</sub> in %)	Relative frequency (%)						
-	Languages	Aïzô	Fon	Goun	Holli	Houéda	Sahouè	Xwla
K. erosa	Logozo (71.4)	12.0	44.0	0	3.3	2.7	0.7	0
K. erosu	Logozo avlaya (14.3)	0	16.0	0	0	0	0	0
	Logozo avlayanon (14.3)	0	6.7	0	0	0	0	0
	Logozo bocônon (14.3)	0	6.0	0	0	0	0	0
	Logozo tôminton (14.3)	0	3.3	0	0	0	0	0
	Kro (28.6)	0	0	0.7	0	0	0	2.0
Okro (42.9)		0	0	1.3	0	0	2.7	2.0
	Logozo (71.4)	8.0	33.3	0	2.7	2.7	0.7	0
	Logozo bocônon (14.3)	0	10.0	0	0	0	0	0
	Logozo drandran (14.3)	0	3.3	0	0	0	0	0
K. helliana	Logozo fandjiton (14.3)	0	3.3	0	0	0	0	0
K. Dellana	Logozo fonton (14.3)	0	3.3	0	0	0	0	0
	Logozo vôvô (42.9)	4.0	22.7	0	0.7	0	0	0
	Kro (28.6)	0	0	0.7	0	0	0	2.0
	Okro (42.9)	0	0	1.3	0	0	2.7	2.0

#### Table 6: Main uses and mode of use of reptile species

Categories of uses	Uses	Involved species and Frequency of response	Specimens Used	Method of preparation	Mode of ap- plication	Combi- nation
Food	Meat consump- tion	<i>P. regius</i> (87%), <i>P. sebae</i> (87%), <i>C. reinhardtii</i> (96%), <i>V. exanthe- maticus</i> (96%), <i>V. niloticus</i> (96%), <i>K. erosa</i> (99%), <i>K. belliana</i> (99%)	Whole animal	Cooking	Oral, con- sumption	Water + Cooking ingredi- ents
	Manufacture of leather shoes	<i>P. regius</i> (2%), <i>P. sebae</i> (2%), <i>V. exan-</i> <i>thematicus</i> (11%), <i>V. niloticus</i> (11%)	Skins	Indeterminate	Indeterminate	Threads/ Cords
	Breeding prac- tice	<i>P. regius</i> (10%), <i>P. sebae</i> (5%), <i>C. reinhardtii</i> (14%), <i>V. exanthe- maticus</i> (8%), <i>V. niloticus</i> (8%), <i>K. erosa</i> (10%), <i>K. belliana</i> (10%)	Whole animal	Acquisition of pregnant ani- mals (gravids)	None	None
Employ- ability Fat trafficking		P. regius (4%), P. sebae (3%)	Whole animal	Fat removal by killing the animal	None	None
		P. regius (10%), P. sebae (9%), C.	Whole animal	Removal of the skins by massa- cre of animal	Indeterminate	None
Skins trafficking		reinhardtii (3%), V. exanthemati- cus (31%), V. niloticus (31%)	Skins	Removal of the skins by massa- cre of animal	None	None
	Wild-taken and sale of specimens	P. regius (42%), P. sebae (41%), C. reinhardtii (22%), V. exanthe- maticus (23%), V. niloticus (23%), K. erosa (26%), K. belliana (26%)	Whole animal	Indeterminate	None	None

Categories of uses	Uses	Involved species and Fre- quency of response	Specimens Used	Method of prepara- tion	Mode of ap- plication	Combi- nation
	Ease of teeth-	P. regius (1%), P. sebae (1%),	Teeth	Calcination / Powder	Put the powder between the gums	None
	ing in children	<i>V. exanthematicus</i> (23%), <i>V. niloticus</i> (23%)			To wear around the neck	Black threads
			Tongue	Indeterminate	To wear around the neck	Black threads
	Ease of motor	V monthematique (110/) V	Hind limbs	Calcination / Powder	Make incisions with the pow- der on the legs	None
	skills in chil- dren	<i>V. exanthematicus</i> (11%), <i>V. niloticus</i> (11%)	Langue	Indeterminate	To wear on oneself	Threads/ Cords
			Teeth	Indeterminate	To wear on oneself	Black threads
	Fortification of newborns	V. exanthematicus (2%), V. niloticus (2%)	Whole animal	Calcination / Powder / Soap	Bath	Water
	Traditional drugs	<i>P. regius</i> (4%), <i>P. sebae</i> (3%), <i>C. reinhardtii</i> (3%), <i>V. exan- thematicus</i> (5%), <i>V. niloticus</i> (5%), <i>K. erosa</i> (6%), <i>K. bel- liana</i> (6%)	Whole animal	Massacre of animal	To cure several diseases	Indeter- minate
	Traditional ointment	P. regius (2%), P. sebae (2%)	Fat / Oil	None	Cutaneous, Body massage	None
	Treatment of	$\mathbf{D}$ upping (50()) $\mathbf{D}$ as $\mathbf{b} = \mathbf{c} (50())$	Fat / Oil	None	Cutaneous, Body massage	Indeter- minate
	fever	P. regius (5%), P. sebae (5%)	Whole animal	Calcination / Powder / Soap	Bath	"Kôtô" + Water
	Treatment of stroke	P. regius (1%)	Whole animal	Lock the live python in a 20L container, con-	Cutaneous, Body massage	Petrol + Palm oil
Traditional medicine	Treatment of Hypertension	P. regius (1%)	Whole animal	taining a little petrol. After the animal dies, remove it to collect the oil. Add red oil to the latter. The final prod- uct obtained will be used for the massage.	Cutaneous, Body massage	Petrol + Palm oil
	Treatment of	P. regius (1%), P. sebae (1%), C. reinhardtii (2%), K. erosa	Whole animal	Calcination / Powder	Application on the affected part	Palm ker- nel oil
	hemorrhages	(4%), K. belliana (4%)	Shell	Calcination / Powder	Application on the affected part	Palm ker- nel oil
	Treatment of	$\mathbf{D}$ matrice (20/) $\mathbf{D}$ only as (20/)	Head	Calcination / Powder	Application on the affected part	Salt + Palm kernel oil
hemorrhoids	nemormolds	P. regius (3%), P. sebae (3%), C. reinhardtii (3%), K. erosa (23%), K. belliana (23%)			part	Palm kernel oil
			Shell	Calcination / Powder	Application on the affected part	Salt + Palm kernel oil
	Treatment of hip ailments	P. regius (2%), P. sebae (2%), C. reinhardtii (2%)	Vertebrae	Calcination / Powder	Make incisions with the pow- der on the hips	None
	Treatment of swollen feet	P. regius (1%), P. sebae (1%), K. erosa (1%), K. belliana (1%)	Fat / Oil	None	Massage of feet	None
	Truck (		Fat / Oil	None	Application on the affected part	None
	Treatment of wounds and abscesses	P. regius (1%), P. sebae (1%), C. reinhardtii (1%), K. erosa (4%), K. belliana (4%)	Whole animal	Calcination / Powder	Application on the affected part	None
		(270)) 10 0000000 (270)	Shell	Calcination / Powder	Application on the affected part	Palm ker- nel oil

1	$\mathbf{n}$
L	Э
	/

Categories of uses	Uses	Involved species and Fre- quency of response	Specimens Used	Method of preparation	Mode of ap- plication	Combination
Spiritual practices	Brings fresh- ness to the area which shelters it	P. regius (1%), P. sebae (1%), C. reinhardtii (4%)	Whole animal	Rituals	Find a good place for the	Water
practices	Brings peace to the house that shelters it	P. regius (1%), P. sebae (1%), C. reinhardtii (4%), K. erosa (2%), K. belliana (2%)	Whole animal	Rituals	animal in the house	Water
	Attracts luck	P. regius (9%), P. sebae (9%),	Head	Calcination / Powder / Soap	Bath, 2 times a day	"Kôtô" + Water
	and success	C. reinhardtii (9%)	Whole animal	Calcination / Powder / Soap	Bath	Water + "Kôtô" + Other ingredients
	Attracts money	P. regius (1%), P. sebae (1%), K. erosa (2%), K. belliana (3%)	Whole animal	Calcination/ Powder / Soap	Bath	"Kôtô" Water + "Kôtô" + Other ingredients "Kôtô" + "Ablawa" Perfume + other ingredients
		P. regius (1%), P. sebae (1%),	Whole animal	Calcination / Powder / Soap	Bath	"Kôtô" + "Ablawa" Perfume + other ingredients
	Have charm and be loved	V. exanthematicus (1%), V. niloticus (1%), K. erosa (3%), K. belliana (4%)	Head	Calcination / Powder	Powder to put in the urine of the person you want to bewitch	None
		P. regius (11%), P. sebae	Skin	Indeterminate	To keep on oneself	"Atakoun" + Other ingredients Samples of plant species
	Making of talisman	(11%), C. reinhardtii (9%), V. exanthematicus (3%), V. ni-			To keep on oneself	Samples of plan species
		<i>loticus</i> (3%), <i>K. erosa</i> (3%), <i>K. belliana</i> (3%)	Whole animal	Indeterminate	To protect oneself spiri- tually	Indeterminate
			Head	Indeterminate	To keep on oneself	"Atakoun" + Other ingredients
	Spiritual con- sultation and	P. regius (3%), P. sebae (3%), K. erosa (1%), K. belliana	Bones of the Head	None	Indeterminate	Various occult objects
	maraboutage	(5%)	Whole animal None		Indeterminate	Various occult objects
	Wrapping to cover talis- mans	P. regius (9%), P. sebae (9%), V. exanthematicus (5%), V. niloticus (5%)	Skin None		To keep on oneself	Talisman
	Practice of	P. regius (6%), P. sebae (5%), C. reinhardtii (3%), V. exan-	Fat / Oil	None	Indeterminate	Ingredients + Incantations
	magic	thematicus (6%), V. niloticus	Whole animal	None	Indeterminate	Indeterminate
		(6%), K. erosa (7%), K. bel- liana (7%)	Head	None	To keep on oneself	Samples of plant species
	Protection against witch-	P. regius (3%), P. sebae (3%), K. erosa (10%), K. belliana	Fat / Oil	None	Cutaneous, Body massage	Samples of plan species Water + "Atak-
	craft (sorcery)	(10%)	Whole animal	Cooking	Oral, con- sumption	oun" + Other oc- cult ingredients
		P. regius (21%), P. sebae		Calcination / Powder / Soap	Bath	Water + "Kôtô"
	Protection against bewit- chments	(21%), C. reinhardtii (14%), V. exanthematicus (1%), V. niloticus (1%), K. erosa (12%), K. belliana (12%)	Whole animal	Cooking	Oral, con- sumption	Water + Cook- ing ingredients Water + Occult ingredients
		(12/0), 11 0000000 (12/0)	Fat / Oil	None	Cutaneous, Body massage	Salt
			Whole animal	Rituals	Adoration / initiation	Indeterminate
	Worship tradi- tional rites	P. regius (24%), P. sebae (21%)	Skin	Calcination / Powder	Make incisions with the powder on the forehead	Other ingredi- ents
			Eyes	None	Make incisions on forehead	None
	Clairvoyance or spiritual vision	<i>P. regius</i> (5%), <i>P. sebae</i> (4%)	Fat / Oil	Rituals	Rituals	Indeterminate

Note: "Kôtô" designates a traditional black soap obtained from palm tree. "Atakoun" designates the seeds of Aframomum melegueta (Roscoe) K. Schum.

# Variation in the number of uses held by respondent

### Case of python species

The number of uses reported per respondent varied globally from 1 to 8 in *Python* spp. against 1 to 4 in *C. reinhardtii*. The highest mean values (mean  $\pm$  sd) are 4  $\pm$  1 in *Python* spp. against 3  $\pm$  1 in *C. reinhardtii*. They were recorded in the profession category, particularly among healers. Considering the other socio-professional categories, the high mean values (mean  $\pm$  sd) of the uses number are 3  $\pm$  1 in *Python* spp. against 2  $\pm$  1 in *C. reinhardtii*. They were obtained in particular from respondents over or equal to 50 years; respondents Fon, Aïzô, Houéda and Xwla; literates of primary and secondary level; animists

and respondents belonging to both sex (Table 8). From these results, we deduce that the specimens of *Python* spp. are much more used than those of *C. reinhardtii*.

#### Case of monitor lizards

The number of uses reported per interviewee varied overall from 1 to 6 in *Varanus* spp. The highest mean values (mean  $\pm$  sd) are  $3 \pm 1$  in the two species. They were recorded at the "profession and education level" categories, particularly among "healers and high school literates". Considering the other socio-professional categories, the average values (mean  $\pm$  sd) of the uses number are  $2 \pm 1$  in the two species (Table 9). From these results, we deduce that the two species of monitor lizards are used in the same way.

Table 7: Dependence between the citation	n frequencies of the	use categories and the so	ocio-professional characteristics
1	1	0	1

-		-		e			
					Education		
Species		Age	Ethnicity	Sex	level	Profession	Religion
	X-squared	4.3054	19.396	5.0921	13.052	58.279	12.621
P. regius	P-Value	0.2303	0.3679	0.1652	0.1603	1.006E-10***	0.04947
	X-squared	3.8784	15.789	6.193	12.697	54.186	11.979
P. sebae	P-Value	0.2749	0.6073	0.1026	0.1768	6.767E-10***	0.06245
	X-squared	2.087	20.112	8.9346	17.758	42.155	13.07
C. reinhardtii	P-Value	0.5545	0.3265	0.03017	0.03809	1.714E-07***	0.04194
V.	X-squared	1.3737	18.495	1.6315	6.5003	35.69	6.338
exanthematicus	P-Value	0.7117	0.4235	0.6523	0.689	3.167E-06***	0.3864
	X-squared	1.3737	18.495	1.6315	6.5003	35.69	6.338
V. niloticus	P-Value	0.7117	0.4235	0.6523	0.689	3.167E-06***	0.3864
	X-squared	3.4827	24.147	2.0785	10.01	44.168	8.0326
K. erosa	P-Value	0.323	0.1503	0.5563	0.3497 (	6.846E-08***	0.2357
	X-squared	3.5458	26.711	2.1403	8.5534	43.653	8.0504
K. belliana	P-Value	0.3149	0.08458	0.5438	0.4795	8.659E-08***	0.2344

\*\*\*: significant at the 1% level (p < 0.01)

Varanus spp.

-0.6

-0.4

-0.2

Dim 1 ( 99.82%)

0.0

0.2

0.4

4.0

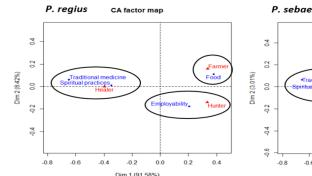
2

0.0

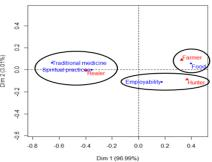
9

9

Dim 2 (0.18%)



CA factor map



CA factor map

K. erosa

0.6

4.0

0.2

0.0

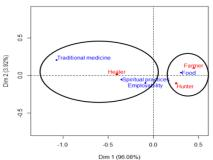
02

40

Dim 2 (7.87%)

CA factor man

C. reinhardtii CA factor map



0.6

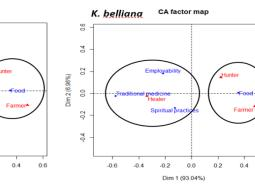


Figure 2: Factorial map of the use categories of species according to the profession

Dim 1 (92.13%)

-0.2 0.0 0.2

-0.4

-0.6

#### Case of turtle species

The number of uses reported per respondent varied overall from 1 to 5 in *K. erosa* against 1 to 6 in *K. belliana*. The highest mean values (mean  $\pm$  sd) are 3  $\pm$  1 in both species. They were recorded in the profession category, particularly among healers. Considering the other socioprofessional categories, the mean values (mean  $\pm$  sd) of the uses number are 2  $\pm$  1 in the two species (Table 10). From these results, we deduce that these two species of turtles are used in the same way, with a particular preference for *K. belliana*.

# Diversity and homogeneity of uses knowledge within socio-professional groups

The diversity of knowledge relating to each of the seven species of reptiles is high among many respondents in all categories (ID  $\ge$  4 bits) with a very high degree of information homogeneity (IE  $\ge$  0.5). For each species, this diversity is high whatever the age category (ID  $\ge$  4 bits) and medium whatever the profession of the respondents (ID between 3 and 4 bits). All these values are accompanied by an equitable distribution of the uses number within the respondents according to age and profession (IE  $\ge$  0.5) (Table 11).

Table 8: Variation in the uses number held b	y interviewee: case of	python species
--	------------------------	----------------

NG			P. re	egius			P. se	bae		C. reinhardtii			
Min.		Min.	Max.	Mean	Sd	Min.	Max.	Mean	Sd	Min.	Max.	Mean	Sd
A ma (a)	a < 50 years	1	8	2.51	1.28	1	8	2.36	1.26	1	4	1.75	0.91
Age (a)	$a \ge 50$ years	1	7	2.97	1.14	1	5	2.84	1.26	1	4	2.10	0.96
	Aïzô	1	4	2.39	0.98	1	4	2.28	1.02	1	3	1.67	0.84
	Fon	1	8	2.78	1.32	1	8	2.64	1.27	1	4	1.95	0.91
E41	Goun	2	2	2.00	0	2	2	2.00	0	1	1	1.00	0
Ethnic	Holli	1	3	2.20	1.10	1	3	2.20	1.10	1	3	2.00	1.00
group	Houéda	3	3	3.00	0	2	3	2.50	0.58	1	2	1.75	0.50
	Sahouè	2	3	2.25	0.50	2	2	2.00	0	1	2	1.75	0.50
	Xwla	1	4	2.67	1.53	1	4	2.67	1.53	1	3	2.00	1.00
Corr	Female	1	4	2.89	1.05	1	4	2.89	1.05	1	4	2.04	1.02
Sex	Male	1	8	2.65	1.28	1	8	2.48	1.22	1	4	1.86	0.93
	Illiterates	1	5	2.40	1.17	1	5	2.33	1.19	1	4	1.76	0.94
Education	Elementary-level literates	1	8	2.91	1.26	1	8	2.70	1.21	1	4	2.00	0.93
level	High school literates	1	5	2.87	1.25	1	5	2.74	1.18	1	4	1.96	0.98
	University-level literates	1	3	2.00	1.41	1	3	2.00	1.41	1	3	2.00	1.41
D	Farmer	1	4	2.06	0.98	1	4	2.06	0.98	1	3	1.38	0.67
Profes- sion	Hunter	1	5	2.32	0.91	1	4	2.02	0.82	1	3	1.70	0.84
\$1011	Healer	2	8	3.70	1.15	2	8	3.58	1.07	1	4	2.60	0.86
	Animist	1	8	3.07	1.31	1	8	3.00	1.26	1	4	2.15	1.0
Religion	Christian	1	4	2.23	0.97	1	4	2.12	0.98	1	3	1.57	0.77
U	Muslim	1	3	2.00	1.41	1	3	2.00	1.41	1	3	2.00	1.41

#### Table 9: Variation in the uses number held by interviewee: case of monitor lizard species

Socio-professional categories			V. exanti	hematicus	;	V. niloticus					
Socio-profession	iai categories	Min.	Max.	Mean	Sd	Min.	Max.	Mean	Sd		
$\Lambda = (a)$	a < 50 years	1	6	2.20	1.17	1	6	2.2	1.17		
Age (a)	$a \ge 50$ years	1	5	2.39	1.08	1	5	2.39	1.08		
	Aïzô	1	4	2.11	1.13	1	4	2.11	1.13		
	Fon	1	6	2.31	1.16	1	6	2.31	1.16		
	Goun	3	3	3.00	0	3	3	3.00	0		
Ethnic group	Holli	1	4	2.40	1.34	1	4	2.40	1.34		
U I	Houéda	1	4	2.25	1.26	1	4	2.25	1.26		
	Sahouè	1	3	2.00	0.82	1	3	2.00	0.82		
	Xwla	1	3	2.00	1	1	3	2.00	1		
C	Female	1	4	2.59	1.01	1	4	2.59	1.01		
Sex	Male	1	6	2.21	1.15	1	6	2.21	1.15		
	Illiterates	1	5	2.02	1.13	1	5	2.02	1.13		
Education level	Elementary-level literates	1	6	2.33	1.08	1	6	2.33	1.08		
Education level	High school literates	1	5	2.83	1.15	1	5	2.83	1.15		
	University-level literates	1	3	2.00	1.41	1	3	2.00	1.41		
	Farmer	1	3	1.76	0.87	1	3	1.76	0.87		
Profession	Hunter	1	4	1.90	0.97	1	4	1.90	0.97		
	Healer	1	6	3.18	0.98	1	6	3.18	0.98		
	Animist	1	6	2.47	1.18	1	6	2.47	1.18		
Religion	Christian	1	4	2.05	1.04	1	4	2.05	1.04		
-	Muslim	1	3	2.00	1.41	1	3	2.00	1.41		

Considering ethnicity, the diversity of knowledge is higher among Fon respondents (ID  $\ge$  4 bits) whatever the species. On the other hand, it is low in the other ethnic groups (ID <3 bits). We deduce that the Fon respondents have more knowledge about reptile species. The degree of homogeneity of knowledge regarding uses has its strong values among the Fon and Aizo ethnic groups (IE  $\ge$  0.5) for each of the seven species (Table 11). We deduce an equitable distribution for the citation frequencies of uses among these two ethnic groups. About the sex category, the diversity of knowledge is higher among male respondents (ID  $\geq$  4 bits) whatever the species. On the other hand, it is medium in the women (ID between 3 and 4 bits). We deduce that the male respondents have more knowledge about the targeted reptile species. However, the homogeneity degree of knowledge has its strong values in both sexes (IE  $\geq$  0.5) for each of the seven species. We deduce an equitable distribution for the citation frequencies of uses whatever the sex.

Socio-professional categories			К. е	rosa		K. belliana					
Socio-professio	nal categories	Min.	Max.	Mean	Sd	Min.	Max.	Mean	Sd		
$\Lambda \sigma_2(a)$	a < 50 years	1	5	1.97	1.08	1	5	2.02	1.09		
Age (a)	$a \ge 50$ years	1	5	2.38	1.23	1	6	2.46	1.32		
	Aïzô	1	4	1.78	1.06	1	4	1.78	1.06		
	Fon	1	5	2.18	1.17	1	6	2.26	1.23		
	Goun	2	2	2.00	0	2	2	2.00	0		
Ethnic group	Holli	1	5	2.60	1.82	1	5	2.60	1.82		
	Houéda	1	4	2.25	1.26	1	4	2.25	1.26		
	Sahouè	1	2	1.75	0.50	1	2	1.75	0.50		
	Xwla	1	3	2.33	1.16	1	3	2.33	1.16		
Sex	Female	1	5	2.48	1.37	1	6	2.52	1.45		
JEA	Male	1	5	2.06	1.10	1	6	2.13	1.14		
	Illiterates	1	5	2.00	1.26	1	6	2.10	1.33		
Education level	Elementary-level literates	1	5	2.21	1.02	1	5	2.22	1.06		
Education level	High school literates	1	5	2.26	1.29	1	5	2.39	1.31		
	University-level literates	1	3	2.00	1.41	1	3	2.00	1.41		
	Farmer	1	4	1.46	0.76	1	4	1.50	0.76		
Profession	Hunter	1	4	1.74	0.85	1	4	1.80	0.83		
	Healer	1	5	3.20	1.00	1	6	3.30	1.11		
	Animist	1	5	2.36	1.13	1	6	2.43	1.19		
Religion	Christian	1	5	1.83	1.11	1	6	1.90	1.15		
	Muslim	1	4	2.50	2.12	1	4	2.50	2.12		

Table 10: Variation in the uses number held by interviewee: case of turtle species

#### Table 11: Variation of indices illustrating the homogeneity of knowledge by respondent

*ID: Diversity index of respondents; IE: Respondent equity index* 

Socio-professional categories		P. regius		P. sebae		C. rein- hardtii		V. exanthe- maticus		V. niloticus		K. erosa		K. belliana	
1	6	ID	IE	ID	IE	ID	IE	ID	IE	ID	IE	ID	IE	ID	IE
	a < 50 years	4.36	0.87	4.36	0.87	4.36	0.87	4.35	0.87	4.35	0.87	4.35	0.87	4.35	0.87
Age (a)	$a \ge 50$ years	4.04	0.81	4.04	0.81	4.00	0.80	4.01	0.80	4.01	0.80	3.98	0.79	3.97	0.79
	Aïzô	2.81	0.56	2.79	0.56	2.78	0.55	2.75	0.55	2.75	0.55	2.73	0.55	2.73	0.55
	Fon	4.62	0.92	4.62	0.92	4.61	0.92	4.61	0.92	4.61	0.92	4.60	0.92	4.60	0.92
Ethnic	Goun	0.69	0.14	0.69	0.14	0.69	0.14	0.69	0.14	0.69	0.14	0.69	0.14	0.69	0.14
	Holli	1.50	0.30	1.50	0.30	1.50	0.30	1.47	0.29	1.47	0.29	1.41	0.28	1.41	0.28
group	Houéda	1.39	0.28	1.37	0.27	1.35	0.27	1.27	0.25	1.27	0.25	1.27	0.25	1.27	0.25
	Sahouè	1.37	0.27	1.39	0.28	1.35	0.27	1.32	0.26	1.32	0.26	1.35	0.27	1.35	0.27
	Xwla	0.97	0.19	0.97	0.19	1.01	0.20	1.01	0.20	1.01	0.20	1.00	0.20	1.00	0.20
	Illiterates	3.94	0.79	3.93	0.78	3.93	0.78	3.91	0.78	3.91	0.78	3.88	0.77	3.88	0.77
Education	Elementary-level literates	4.12	0.82	4.11	0.82	4.10	0.82	4.10	0.82	4.10	0.82	4.10	0.82	4.09	0.82
level	High school literates	3.04	0.61	3.04	0.61	3.02	0.60	3.05	0.61	3.05	0.61	2.98	0.59	2.99	0.60
	University-level literates	0.56	0.11	0.56	0.11	0.56	0.11	0.56	0.11	0.56	0.11	0.56	0.11	0.56	0.11
	Farmer	3.78	0.75	3.80	0.76	3.81	0.76	3.80	0.76	3.80	0.76	3.80	0.76	3.80	0.76
Profession	Hunter	3.83	0.76	3.83	0.76	3.80	0.76	3.79	0.76	3.79	0.76	3.80	0.76	3.81	0.76
	Healer	3.87	0.77	3.87	0.77	3.85	0.77	3.86	0.77	3.86	0.77	3.86	0.77	3.85	0.77
	Animist	4.33	0.86	4.33	0.86	4.31	0.86	4.30	0.86	4.30	0.86	4.30	0.86	4.30	0.86
Religion	Christian	4.08	0.81	4.07	0.81	4.07	0.81	4.05	0.81	4.05	0.81	4.01	0.80	4.02	0.80
	Muslim	0.56	0.11	0.56	0.11	0.56	0.11	0.56	0.11	0.56	0.11	0.50	0.10	0.50	0.10
Sex	Female	3.23	0.64	3.23	0.64	3.17	0.63	3.22	0.64	3.22	0.64	3.14	0.63	3.13	0.63
JEX	Male	4.70	0.94	4.69	0.94	4.69	0.94	4.68	0.93	4.68	0.93	4.68	0.93	4.68	0.93
All categor	ries combined	4.90	0.98	4.90	0.98	4.89	0.98	4.89	0.97	4.89	0.97	4.87	0.97	4.87	0.97

Considering the level of education, the diversity of knowledge is higher among illiterate and literate of primary-level respondents ( $ID \ge 4$  bits) whatever the species. On the other hand, it is medium among high school literates (ID between 3 and 4 bits) and very low among university-level literates (ID <3 bits). We deduce that the illiterate and literate primary-level respondents have more knowledge about these species of reptiles. For each of the seven species, the homogeneity degree of knowledge has its low values only among literate university respondents (IE <0.5) (Table 11). This shows an unequal distribution of knowledge only within this category.

Considering religion, the diversity of knowledge is higher among animists and Christians (ID  $\geq$  4 bits) whatever the species. We deduce that the animist respondents and the Christians have more knowledge about the species of reptiles studied. On the other hand, this diversity is very low among Muslims (ID <3 bits). A low value of the ID means that only a small group of respondents have most of the knowledge about each species. In addition, the degree homogeneity of knowledge regarding uses has its strong values among animists and Christians (IE  $\geq$  0.5) for each of the seven species (Table 11). We deduce an equitable distribution for the citation frequencies of uses within these two categories.

# Factors impeding species survival and main sources of supply

Regarding threats, 72% of respondents assert that the species, especially pythons and monitor lizard, are threatened by the trafficking of skins to border countries. In addition, we note their consumption (50%). The other factors are: export, bush fires, slaughter or massacre of gravids, agriculture, hunting, sale of broodstock at the expense of release, urbanization, forest exploitation, overgrazing and trapping (Figure 3).

The modes of acquisition are purchase (79%), wild-taken (16%), purchase and wild-taken (5%). The acquisition of specimens takes place mainly in markets (92%). It is also

done directly with hunters (32%), with breeders (26%) and in the wild (22%). Wild-taken involves the probable habitats where the species are found. Figure 4 indicates the relative citation frequencies of the habitats where the species are collected. From the analysis of this figure, we note that the most important taking sites (FR  $\ge$  30%) are:

• Savannas or bushes (83%), fallows (68%), fields (55%), wooded savannas (47%) and wetlands (33%) for *P. regius*;

• Fallows (76%), rocks (53%), fallows (33%) and burrows (32%) for *P. sebae*;

• Burrows (61%), wetlands (33%) and dense forest (33%) for *C. reinhardtii*;

• Fallows (93%), fields (46%), wooded savannas (43%) and fallows (42%) for *V. exanthematicus*;

• Wetlands (87%), rivers (59%) and fallows (37%) for *V. niloticus*;

• Fallows (35%) and decomposing matter (33%) for *K*. *belliana*;

• Wetlands (34%) for K. erosa.

#### DISCUSSION

# Analysis of ethno-zoological knowledge and importance of reptile species

Animal species are important in the life and development of human communities for their dietary, economic, medicinal and socio-cultural contribution. Reptiles continue to be heavily exploited in many parts of the world and especially in Africa and Benin. Local populations in southern Benin in general, and informants in particular, exert pressure on reptile species. It emerges from this study that these species are involved in 32 uses which were then grouped into four categories namely food (95%), employability (55%), spiritual practices (50%) and traditional medicine (30%). These results corroborate those of D'Cruze *et al.* (2020b), Toudonou (2015), Segniagbeto *et al.* (2013), Auliya et Schmitz (2010); Sinsin et Kampmann (2010); Alves *et al.* (2008); Toudonou *et al.* (2004 a,b)

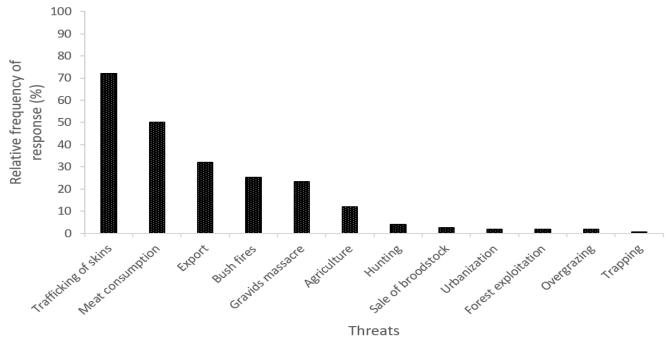


Figure 3: Threats or factors impeding the survival of reptile species

and Kpéra *et al.* (2004). These authors report that whole specimens and organs of reptiles (snakes, turtles, monitor lizards, etc.) enter in local subsistence use, food recipes, medicinal and occult recipes. Unfortunately, practices linked to rituals of worship around monitor lizards and snakes tend to disappear and the consumption of meat is more and more frequent (Bio Ouré *et al.*, 2015; Toudonou *et al.*, 2004a; Toudonou *et al.*, 2004b).

The present study reveals that the citation frequencies of the use categories strongly depend on the variables linked to the profession. The non-dependence of uses on ethnic groups can be explained by an inter-cultural mixing linked to the phytogeographic distribution of reptile species. This could also explain the (high) ethnic coverage rates recorded at the level of the local taxonomy. Farmers, hunters and healers have a very good diversity of uses and exploitation of reptiles. This diversity is testament to the importance of reptile species to the populations that depend on them. It also partly shows the threats to the survival of species, in particular P. regius, which is the most exploited. Of all the types of specimens cited, only the whole animal is used much more and this results in a strong pressure focused on adult individuals, especially parents. This confirms the drastic regression of reptile populations (Sinsin *et al.*, 2008; Toudonou *et al.*, 2004b). The immediate consequence is that we are observing a demographic explosion of rodents. For example, in nature, monitor lizards played a biological and ecological role to the advantage of crops (Sandjong Sani et al., 2013; Ciliberti et al., 2011; Sinsin et al., 2008; Savey, 2009).

The present study also reveals that healers have more knowledge about the uses related to the spiritual practices and traditional medicine. This observation can be explained by the fact that python species, in particular *P. regius*, are used in rituals serving as protection for the

population. Regarding the food category, we note that it is mainly farmers who use the species for food, while hunters use it more as a job that provides them with monetary income. This observation can be justified by the fact that hunters are also collectors of specimens who collect eggs, juveniles, adults, females and males indiscriminately (Chabi-Boni *et al.*, 2019; D'Cruze *et al.*, 2020a). These results corroborate those of Toudonou *et al.* (2004a) who find that snake specimens including *Python* spp. are ceded by hunters on several form (fresh or dried, alive or dead) to traditional healers. And certain snake organs such as the head, hooks, bones, skin, fat and viscera are highly sought-after for preparing various products, notably gris-gris and drugs (Toudonou *et al.*, 2004a).

Other uses related to reptiles are not revealed by this study. These include the use of turtle eggs, the use of fat from monitor lizards to treat tetanus, deafness and to alleviate pain due to sprains (Sinsin et Kampmann, 2010); the use of snake fat to treat rheumatism, sprains; taking the infusion from the skins or the girdle of the snake skin to facilitate childbirth; the child's belt with snakeskin at the time of weaning, to prevent the flow of milk; the use of snakeskin to ward off bad spells (Musset, 2004). These therapeutic virtues show, on the one hand, the knowledge deficiencies of informants and on the other hand, the variation in uses from one region to another (Badou et al., 2019). In the context of our study, this would be due to the fact that most of the respondents (especially traditional healers) did not deliver all of their recipes. This could also explain the inaccuracies related to the description of the recipes of certain uses recorded in our results, and also the absence of certain uses not revealed by this study. To all this is added the loss of endogenous practices which are no longer transmitted from generation to generation, due to the influence of Christianity.

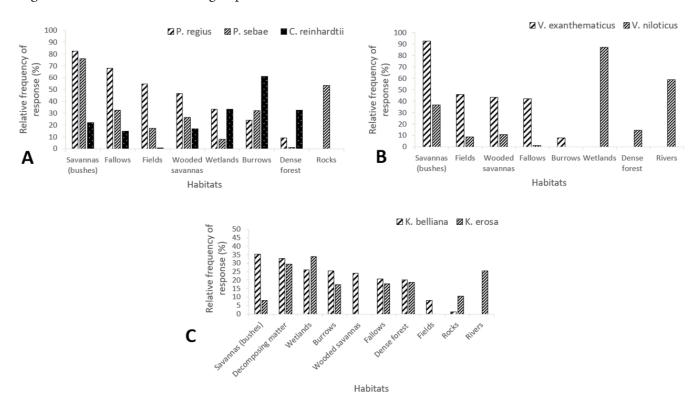


Figure 4: Main sources of supply for species in Benin: A. case of pythons; B. the case of monitor lizards; C. case of turtles

# Mode of management of reptile habitats in Benin and strategies for their conservation

The rate of degradation of natural resources, especially wildlife, and the threats of ecological extinction of these resources are an international concern in terms of sustainable management of the environment and ecosystems. Taking wildlife or its habitat into account is now seen as a necessity in the implementation of biodiversity conservation policies (Delassus *et al.*, 2009; Clap et Moral, 2010). Habitat loss is therefore the main cause of the extinction of biodiversity in general and animal species in particular (Djego *et al.*, 2012; Kaeslin et Williamson, 2010).

*P. regius* is the most important and widely used reptile species in Benin. It has a rapid reproductive rate, and is found in a wide range of savanna habitats, including open forests, rainforest edges, forest mosaics or plantation, and agricultural land (Auliya et Schmitz, 2010). Similar results were obtained in the present study on *Python* spp. They also corroborate those of Chabi-Boni *et al.* (2019) and Ahmadi *et al.* (2018) who report that more than half of the collection are taken from fields and sometimes from fallows close to cultivated areas. This could be explained by the fact that reptile species indeed seek out the remains of crops for their subsistence. Therefore, with regard to the conservation status of *P. regius*, this species is currently classified as "Least Concern".

As for monitor lizards, they live in different types of habitats and can therefore be terrestrial, aquatic, saxicolous and arboreal (Pianka et King, 2004; Schuett et al. 2009; Openshaw et Keogh, 2014). Our results also corroborate those of Bio Ouré *et al.* (2015) who affirms that *V. exanthematicus* is found in savannah, forest, fallow, field formations and the presence of *V. niloticus* in an environment is particularly linked to the presence of a water point.

Many anthropogenic activities were identified during this study as threats that strongly contribute to the degradation of the habitat of reptiles. This observation corroborates that of Codjia (1996) who reports that poaching, extensive agriculture, extensive and anarchic urbanization of certain regions, lumbering and mining are causing the scarcity of wildlife. This situation is not very good for CITES species, as they do not benefit from any special protection at the national level. Therefore, knowledge of the distribution of these reptile species is important for management decisions. In addition, wildtaken or collection methods have a quantifiable negative impact on the environment and even on the survival of species not affected by international trade. For example, it is common to see gatherers ransacking termite mounds to get inside, blowing up rotting stumps, turning over pebbles or even digging into the ground (Ineich 2006; Goode et al. 2004); or collecting under dead oil palms or under heaps of grass and leaves (D'Cruze et al., 2020a).

The survival of reptile species depends on the importance that local populations place on them. In certain regions of the world, Africa and Benin, some sociocultural groups contribute to the conservation of species based on the religious beliefs (Bio Ouré *et al.*, 2015; Kpéra *et al.*, 2014; Kpétéré, 2009; Akpona *et al.*, 2008; Dudley *et al.*, 2005;). The involvement of populations for the conservation of reptile species is one of the conservation strategies which is based on ecological and cultural values. The mechanism of sacralization of species deserves to be studied, because of its importance in conservation. It will therefore be necessary to revive the cult of sacred snakes and monitor lizards which would allow their long-term conservation. Finally, the ecological monitoring of CITES species and their different habitats and the control of ecological niches will also contribute to the sustainable conservation of CITES reptiles.

#### CONCLUSION

It emerges from this study that the targeted reptile species are well known by the informants. These are endogenous species, with various uses, legally exported from Benin under the control of the authorities in charge of applying the CITES convention. All species are subject to various uses, the most important of which is their demand in food on the form of meat consumption. This form of use, which requires the slaughter of whole specimens, poses a serious threat to the species population, in particular *P*. regius. We thus note a regression of endogenous practices of worshiping pythons and monitor lizards in Benin. However, some spiritual practices are still held by traditional healers. Numerous medicinal virtues identified could constitute assets of valorization of these species. In addition, the diversity of the vernacular names of the studied species with their high ethnic coverage rate shows an important ethnic mixing which could be linked to the distribution of species, in particular *P. regius*, which was found almost everywhere, in all the habitats surveyed. It is noted that the collection techniques requiring the destruction of habitats is a danger for the conservation of these reptiles. In addition to this, trafficking of skins is the most important threat revealed by this study. We also retain from this study that all living or dead specimens of reptiles are sold and used, even including fat. Faced with all these pressures, it is urgent to verify the availability of the species studied in their habitats or in the release sites, in particular P. regius, which is the subject of an international issue. This will generally allow the development of conservation strategies for species of snakes, monitor lizards and turtles in Benin.

#### REFERENCES

Adomou A.C., Agbani O.P., Sinsin B. (2011). Phytogéographie du Bénin. In Neuenschwander P., Sinsin B., Goergen G. (eds), Protection de la Nature en Afrique de l'Ouest: Une Liste Rouge pour le Bénin. Nature Conservation in West Africa: Red List for Benin, Ed. IITA, Nigeria, 14 – 20.

Affre A., Ineich I., Ringuet R.S. (2005). West Africa, Madagascar, Central and South America: main origins of the CITES-listed lizard pet market in France. *Herpetological Review*, 36: 133-137.

Ahmadi S., Maman S., Zoumenou R., Massougbodji A., Cot M., Glorennec P., Bodeau-Livinec F. (2018). Sale and Consumption of Bushmeat Killed by Lead-Based Ammunition in Benin. *Int. J. Environ. Res. Public Health*, 15: 1140.

Akpona H.A., Djagoun C.A.M.S., Sinsin B. (2008). Ecology and ethnozoologiy of the three-cusped pangolin Manis tri-cuspis (Mammalia, pholidota) in the lama forest reserve, Bénin. *Mammalia*, 72: 198-202. Alves R.R.N., Vieira W.L.S., Santana G.G. (2008). Reptiles used in traditional folk medicine: conservation implications. *Biodiversity and Conservation*, 17: 2037-2047.

Auliya M., Schmitz A. (2010). *Python regius*. The IUCN Red List of Threatened Species 2010: e. T177562A7457411.

Badou B.R., Yedomonhan H., Tossou M. (2019). Diversité d'usages et Statut de conservation de *Syzygium guineense* (Willd.) DC. subsp. *macrocarpum* (Engl.) F. White (Myrtace ae) au Bénin. *International Journal of Environmental Studies*, 76: 827-842.

Bio Ouré R., Daouda A., Kindomihou V., Mensah G. (2015). Inventaire, structure morpho-métrique et importance des varans sacrés de Kandi (Nord-Est Bénin). *Int. J. Biol. Chem. Sci.*, 9: 2663-2675.

Byg A., Balslev H. (2001). Diversity and use of palms in Zahamena, eastern Madagascar. *Biodiversity and Conservation*, 10: 951–970.

CCE (Commission de Cooperation Environnementale) (2005). Le commerce illégal d'espèces sauvages. La perspective de l'Amérique du Nord. Commission de coopération environnementale Montréal (Québec) Canada. 27p.

Chabi-Boni S.D., Natta A.K., Nago S.G.A., Mensah, G.A. (2019). Diversité des espèces de faunes chassées et impact sur la biodiversité animale (Nord-Ouest du Bénin). *European Scientific Journal*, 15: 1857 – 7881.

Ciliberti A., Berny P., Delignette-Muller M.-L., De Buffrénil V. (2011). The Nile monitor (*Varanus niloticus*; Squamata: Varanidae) as a sentinel species for lead and cadmium contamination in sub-Saharan wetlands. *Science of The Total Environment*, 409: 4735-4745.

Clap F., Moral V. (2010). Biodiversité et Collectivités: Panorama de l'implication des collectivités territoriales pour la préservation de la biodiversité en France métropolitaine. Comité français de l'UICN, Paris, France. 100 p.

Codjia J.T.C. (1996). Répartition écologique et dynamique des populations de cricétomes (*Cricetomys gambianus* et *Cricetomys emini*) et d'aulacodes (*Thryonomys swinderianus*) dans les milieux naturels du Bénin. Thèse de doctorat. Université de Liège, 209 p.

COM (2016). Plan d'action de l'Union européenne contre le trafic d'espèces sauvages (COM (2016) 87 final). Commission européenne. Office des publications.

D'Cruze N., Harrington L.A., Assou D., Ronfot D., Macdonald D.W., Segniagbeto G.H., Auliya M. (2020a). Searching for Snakes: Ball Python Hunting in Togo, West Africa. *Nature Conservation*, 38: 13–36.

D'Cruze N., Assou D., Coulthard E., Norrey J., Megson D., Macdonald D.W., Harrington L.A., Ronfot D., Segniagbeto G.H., Auliya M. (2020b). Snake Oil and Pangolin Scales: Insights into Wild Animal Use at "Marché des Fétiches" Traditional Medicine Market, Togo. *Nature Conservation*, 39: 45–71.

Dalberg, WWF (2017). Mettre un terme au commerce illégal des espèces classées à la CITES sur les sites du patrimoine mondial, 52p.

Dassou G.H., Adomou CA., Yedomonhan H., Favi G.A., Ouachinou J.M.-A.S., Aboudja M.J.M., Houenon G.A.H. (2018). Analyse des connaissances traditionnelles et des déterminants relatifs à l'utilisation de *Newbouldia laevis* (P. Beauv.) Seemann ex Bureau (Bignoniaceae) au Sud-Benin, *Afrique Science*, 14: 194-205.

Delassus L., Magnanon S., Bougault C. (2009). Proposition pour la structure d'un «pôle Habitats» pour les régions Basse Normandie, Bretagne et Pays de Loire. Rapport du Conservatoire botanique national de Brest, 28 p.

Djego-Djossou S., Huynen M.C. Djego J., Sinsin B. (2012). Croyances traditionnelles et conservation du Colobe de Geoffroy, *Colobus vellerosus* (Geoffroy, 1834), dans la forêt Sacrée de Kikélé, Bénin (Afrique de l'Ouest). *African pri-mates*, 7: 193-202.

Dudley N., Higgins-Zogib L., Mansourian S. (2005). Beyond Belief, linking faiths and protected areas to support biodiversity conservation. A research report by WWF, Equilibrium and The Alliance of Religions and Conservation (ARC).

FAO. (2017). Gestion durable de la faune sauvage. *Revue internationale des forêts et des industries forestières* (Unasylva), 68: 2017/1.88 p.

Frontier S., Pichod-Viale D. (1995). Théorie des écosystèmes: structure, fonctionnement, évolution, 2e édition. *Collection d'écologie*, 21: 287-311. Paris, Masson.

Goode M.J., Swann D.E., Schwalbe C.R. (2004). Effects of destructive collecting practices on reptiles: A field experiment. *Journal of Wildlife Management*, 68: 429–434.

Ineich I. (2006). Les élevages de reptiles et de scorpions au Bénin, Togo et Ghana, plus particulièrement la gestion des quotas d'exportation et la définition des codes 'source' des spécimens exportés. Projet CITES A-251. Rapport d'étude réalisée pour le Secrétariat de la CITES. 77 p.

INSAE (Institut National de la Statistique et de l'Analyse Economique) (2013). RGPH4, MPPD, Cotonou, Bénin.

INSAE (Institut National de la Statistique et de l'Analyse Economique). (2007). Enquête Modulaire Intégrée sur les Conditions de Vie des Ménages (EMICOV). Bénin 2006, Rapport Préliminaire. Cotonou, Bénin.

Kaeslin E., Williamson D. (2010). Forêts, populations et faune sauvage: Les enjeux d'un avenir commun. *Unasylva*, 61: 3-10.

Kakpo T. (2013). Etude du commerce important a AC26: *Psittacus erithacus, Chamaeleo gracilis, Chamaeleo senegalensis* et *Kinixys homeana*. Rapport d'étude: Biologie des principaux spécimens de la Convention Internationale sur le Commerce des Espèces en Danger (CITES) au Bénin cas des varans, tortues, caméléons et scorpions. MEHU, DGEFC, Cotonou, Benin.

Koto Mata N. (2015). Impact de l'Anthropisation au Bloc Nord de la Réserve Forestière de Yoko par une Analyse Spatiale et SWOT. Mémoire pour l'obtention du grade d'Ingénieur Agronome. Faculté de Gestion des Ressources Naturelles Renouvelables (GRNR), Université de Kisangani. 54 p.

Kpéra G.N., Aarts N., Tossou R.C., Mensah G.A., Saïdou A., Kossou D.K., Sinsin A.B., van der Zijpp A.J. (2014). A pond with crocodiles never dries up: a frame analysis of human–crocodile relationships in agro-pastoral dams in Northern Benin. *International Journal of Agricultural Sustainability*, 12: 316–333.

Kpéra G.N., Mensah G.A., Sinsin B. (2004). Utilisation des produits et sous-produits de crocodile en médecine traditionnelle au nord du Bénin. *Bulletin de Recherche Agronomique du Bénin*, 44: 1-12.

Kpétéré J. (2009). Valorisation écotouristique des mares aux hippopotames d'Affon: Forêt classée de l'Ouémé Supérieur (Bénin). Mémoire de fin de cycle B. Ecole de faune, Garoua, Cameroun. pp. 85.

Larsen P., Hufty M., Tran C., Gagnon S. (2016). Commerce des espèces sauvages menacées : les paradoxes de l'État vietnamien. [VertigO] La revue électronique en sciences de l'environnement, 16(1).

Legendre L., Legendre P. (1984). Ecologie numérique, 2 - La structure des données écologiques. Masson collection d'écologie  $n^{o}13$ , 335 p.

MAEP (Ministère de l'Agriculture, de l'Elevage et de la Pêche). (2013). Rapport de Performance du Secteur Agricole, Gestion 2013. Direction de la Programmation et de la Prospective, Cotonou, Bénin.

Mate J. (2014). Cours d'administration et Gestion des aires protégées. Ile Grade Eaux et Forêt, FGRNR/UNIKIS, 27 p.

Mensah G.A, Akpona H.A., Guidigbi E.A.T., Ogouma E.E., Pomalegni S.C.B., Toudonou C.A.S., Yolou D.A. (2006). Inventaire des mammifères rongeurs et des reptiles dans la réserve de Biosphère de la Pendjari. Rapport technique final, GTZ. p.140.

Musset D. (2004). Serpents: représentations et usages multiples. *Ethnologie française*, 34: 427 - 434.

Neuenschwander P., Sinsin B., Goergen G. (2011). Protection de la nature en Afrique de l'Ouest: Une Liste Rouge pour le Bénin. Nature conservation in West Africa: Red List for Benin. International Institute of Tropical Agriculture, Ibadan, Nigeria. 365p.

ONASA (2008). Activités menées dans le cadre de la gestion de la crise alimentaire au Bénin. Ministère de l'Agriculture, de l'Elevage et de la Pêche, Bénin.

ONUDC (2013). Criminalité environnementale – le trafic d'espèces sauvages et de bois. 5p. www.unodc.org/toc

Openshaw G.H., Keogh J.S. (2014). Head shape evolution in monitor lizards (Varanus): Interactions between extreme size disparity, phylogeny and ecology. *Journal of Evolutionary Biology*, 27: 363–373.

Pianka E.R., King D.R. (2004). Varanoid Lizards of the World. Indiana University Press: Bloomington.

Sandjong Sani R.C., Ntoupka M., Ibrahima A., TVroumsia. (2013). Etude écologique du Parc National de Mozogo-Gokoro (Cameroun): prospections préliminaires de la flore ligneuse et du sol pour sa conservation et son aménagement. *International Journal of Biological and Chemical Sciences*, 7: 2434-2449.

Savey C. (2009). Les affections des lézards liées aux conditions de captivité. Thèse de Doctorat Vétérinaire, Ecole Nationale Vétérinaire d'Alford. p. 136.

Schuett G.W., Reiserer R.S., Earley R.L. (2009). The evolution of bipedal postures in varanoid lizards. *Biological Journal of the Linnean Society*, 97: 652–663.

Segniagbeto G.H. (2016). Etude de quatre espèces de faune faisant l'objet du commerce international au Togo.

Segniagbeto G.H., Petrozzi F., Aïdam A., Luiselli L. (2013). Reptiles Traded in the Fetish Market of Lomé, Togo (West Africa). *Herpetological Conservation and Biology*, 8: 400–408.

Sigaud M. (2020a). Serpents, Oiseaux, Tortures ou hippocampes: le marché florissant des animaux sauvages en Occident. https://theconversation.com/serpents-tortues-oiseaux-ouhippocampes-le-marche-florissant-des-animaux-sauvages-enoccident-137794

Sigaud M. (2020b). Serpents, Oiseaux, Tortures: l'Europe doit cesser d'importer des animaux. https://reporterre.net/Serpents-oiseaux-tortues-l-Europe-doit-cesser-d-importer-des-animaux.

Sinsin B., Kampmann D. (2010). Atlas de la Biodiversité de l'Afrique de l'Ouest, Tome I: Bénin. Cotonou et Frankfurt/Main.

Sinsin B., Zannou A., Djego J., Djossa B., Kpera N.G., Tchibozo S. (2008). Biologie des principaux spécimens de la Convention Internationale sur le Commerce des Espèces en Danger (CITES) au Bénin cas des varans, tortues, caméléons et scorpions. Laboratoire d'Ecologie Appliquée (LEA) et Programme de Gestion des Forêts et des Terroirs Riverains (PGFTR). Cotonou Bénin. 76p.

Sossa B. (2021). Dynamique du commerce international des espèces de reptiles au Bénin: implications pour la conservation. Mémoire pour l'obtention du D.E.A. Faculté des Sciences Agronomiques, Université d'Abomey-Calavi, République du Bénin.

Sossa B. (2014). Les Déterminants du Commerce illicite au Sud Bénin de spécimens de la Convention sur le commerce International des Espèces menacées d'Extinction (CITES): cas des pythons, varans et caméléons. Mémoire de fin de formation. Institut International de Management, Bénin.

Toni E. (2013). Falsification des permis d'exportation CITES. Compte rendu de la Direction des Politiques, du Suivi, du Contrôle et de l'Exploitation Forestière. MEHU, DGEFC, Cotonou, Bénin.

Toudonou C.A.S. (2015). Ball python *Python regius*. https:// cites.unia.es/cites/file.php/1/files/id\_material/assessment\_impact\_pet\_trade\_case\_study\_Python\_regius.pdf

Toudonou A. S. C., Mensah G.A., Sinsin B. (2004a). Les serpents dans l'univers culturel au Bénin. *Bulletin de la recherche agronomique du Bénin*, 44: 23-33.

Toudonou A.S.C., Mensah G.A., Sinsin B. (2004b). L'élevage des serpents et autres reptiles au Bénin. *Bulletin de la recherche agronomique du Bénin*, 46: 25-32.

UICN, TRAFFIC (2019). Analyses UICN / TRAFFIC des propositions d'amendement aux annexes de la CITES. 18<sup>e</sup> session de la Conférence des Parties à la CITES.UICN–Union internationale pour la conservation de la nature, Gland, Suisse.

Yawo K. (2019). Contribution à la connaissance du commerce international de Pterocarpus erinaceus Poir (Fabaceae) au Togo, espèce végétale inscrite aux annexes de CITES. Thèse de doctorat. Universidad Internacional de Andalucía.